Student Journal Answers

Chapter 1

Chapter 1 Maintaining Mathematical Proficiency

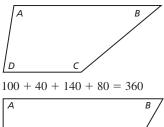
- 1. -4
 2. -12

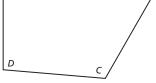
 3. 7
 4. -11
- **5.** *Sample answer:* -2 and -4, 8 and -2
- **6.** 60°F **7.** -26
- **8.** 40 **9.** -7
- **10.** 10
- **11.** Sample answer: -5 and 4, 10 and -2
- **12.** -9

1.1 Explorations

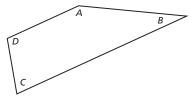
- **1. a.** 110; 90; 92; 68; 360°
 - **b.** 65; 147; 58; 90; 360°
 - **c.** 91; 79; 75; 115; 360°
 - Answers will vary.
- **2.** equals 360°

Sample answer:





90 + 60 + 115 + 95 = 360



150 + 30 + 75 + 105 = 360

Divide the quadrilateral into two triangles.

The sum of the angle measures of a triangle is 180° , so the sum of the angle measures of a quadrilateral is $2(180^{\circ}) = 360^{\circ}$.

- **3. a.** 85 + 100 + x + 80 = 360; x = 95
 - **b.** x + 78 + 60 + 72 = 360; x = 150
 - **c.** 90 + 30 + 90 + x = 360; x = 150
- **4.** Simple equations can relate parts of geometric shapes and can be used to find missing parts.
- **5.** The corners can be arranged so the angles complete a full circle, which is 360°.

Copyright © Big Ideas Learning, LLC All rights reserved.

1.1 Extra Practice

- **1.** w = 12; Subtract 4 from each side.
- **2.** x = -19; Subtract 7 from each side.
- **3.** w = 21; Add 15 to each side.
- **4.** z = 13; Add 5 to each side.
- 5. y = 7; Add 9 to each side.
- 6. q = 5; Divide each side by 7.
- 7. b = -13; Divide each side by 4.
- 8. q = 33; Multiply each side by 11.
- 9. n = 30; Multiply each side by -2.
- **10.** p 17.95 = 71.80; \$89.75
- **11.** 40

1.2 Explorations

- **1.** a. (30 + x) + 9x + 30 = 180; Write the equation.
 - 10x + 60 = 180; Combine like terms.
 - 10x = 120; Subtract 60 from each side.
 - x = 12; Divide each side by 10.
 - 42°, 108°, 30°
 - **b.** (x + 10) + (x + 20) + 50 = 180; Write the equation. 2x + 80 = 180; Combine like terms.
 - 2x = 100; Subtract 80 from each side.
 - x = 50; Divide each side by 2.

60°, 70°, 50°

- **c.** 50 + (2x + 30) + (2x + 20) + x = 360;Write the equation.
 - 5x + 100 = 360; Combine like terms.
 - 5x = 260; Subtract 100 from each side.
 - x = 52; Divide each side by 5.
 - 50°, 134°, 124°, 52°
- **d.** (x 17) + x + (x + 42) + (x + 35) = 360;Write the equation.
 - 4x + 60 = 360; Combine like terms.
 - 4x = 300; Subtract 60 from each side.
 - x = 75; Divide each side by 4.
 - 58°, 75°, 117°, 110°
- e. (5x + 2) + (3x + 5) + (8x + 8) + (4x + 15) + (5x + 10) = 540; Write the equation. 25x + 40 = 540; Combine like terms. 25x = 500; Subtract 40 from each side.
 - x = 20; Divide each side by 25.
 - 102°, 65°, 168°, 95°, 110°
- f. (3x + 16) + (3x + 16) + (2x + 8) + (4x 18) + (2x + 25) + (3x 7) = 720; Write the equation. 17x + 40 = 720; Combine like terms.
 - 17x = 680; Subtract 40 from each side.
 - x = 40; Divide each side by 17.
 - 136°, 136°, 88°, 142°, 105°, 113°

Measure the angles with a protractor.

2. a. Sample answer:

- **b.** Sample answer: 80°, 35°, 65°
- **c.** Sample answer: x = 10; 8x, 3x + 5, 6x + 5
- d. Check students' work.
- e. Sample answer: $(16x + 4) + (6x + 4) + (23x + 2) + (13x + 2) = 360, x = 6; 100^{\circ}, 40^{\circ}, 140^{\circ}, 80^{\circ}; yes; The angles are close to those measured with a protractor.$
- **3.** Use multi-step equations to find the values of missing parts in an object with the shape of a geometric figure.
- 4. Connecting a vertex with each of the other vertices in a polygon creates n 2 triangles, each of which has a total angle measure of 180° .
- 5. 8; Solve the equation 180(n 2) = 1080 for *n*.

1.2 Extra Practice

1.	x = 5	2. $z = 2$
3.	z = 8	4. $d = -9$
5.	f = -16	6. <i>q</i> = 29
7.	x = 3.5	8. $z = -1$
9.	x = 2.5	10. $z = 0$
11.	z = 0	12. <i>z</i> = 1.5
13.	r = 4	14. $g = -3$
15.	(2n + 1) + (2n + 3) + (2n	(+5) = 63, n = 9; 19, 21, 23
16.	76; 38	17. 19; 11

1.3 Explorations

- 1. 2x + 14 = 3x + 10; x = 4; Add the side lengths of each figure to get the perimeters and set them equal to each other; P = 22
- 2. a. $x + 18 = 4x + \frac{3}{2}x$; x = 4; Add the side lengths to get the perimeter. Add the area of the triangle to the area of the rectangle to get the total area. Then set the perimeter equal to the area; P = 22 ft, A = 22 ft²
 - **b.** 2x + 14 = 6x 2; x = 4; Add the side lengths to get the perimeter. Subtract the area of the small rectangle from the area of the large rectangle to get the total area. Then set the perimeter equal to the area; P = 22 ft, A = 22 ft²
 - c. $2\pi + 2x + 4 = 2\pi + 4x$; x = 2; Add the circumference of the semicircle to the remaining 3 side lengths to find the perimeter. Add the area of the semicircle to the area of the rectangle to find the total area. Then set the perimeter equal to the area; $P = 2\pi + 8$ ft, $A = 2\pi + 8$ ft²
- **3.** Collect the variable terms on one side of the equation and the constant terms on the other side of the equation, then solve.
- **4.** Sample answer: 5x 7 = 2x + 5, x = 4; -x + 3 = 4x + 13, x = -2; 7x = 6x + 4, x = 4

1.3 Extra Practice

- **1.** x = -4 **2.** z = -1
- **3.** k = 4 **4.** x = 1
- **5.** q = -4 **6.** x = 2
- **7.** a = 3 **8.** b = 4
- **9.** r = 5 **10.** x = 6
- A2 Algebra 1 Algebra 1 Student Journal Answers

- **11.** no solution
- **12.** infinitely many solutions
- **14.** j = 1; one solution
- **15.** 36x = 2(6x + 6x + 36), 6

1.4 Explorations

13. n = 0; one solution

1. a. The equation is true if the expression inside the absolute value symbol is 3 or -3; x + 2 = 3; x + 2 = -3

b. x = 1, x = -5

c. Set the expression inside the absolute value symbol equal to both the positive and negative of the constant value, then solve both equations.

 $^{-2}$

$$x =$$

2.

b.
$$-5$$
 1
 -8 -6 -4 -2 0 2 4

x = 1 and x = -5; They are the solutions of the equation.

- **c.** Set the expression inside the absolute value symbol equal to 0 and solve. Plot the solution on a number line. Then plot the points that are the constant amount of units from that point. These last 2 points are the solutions to the original equation.
- 3. a. x = 1, x = -5
 - **b.** They are the same.
 - **c.** Have the spreadsheet calculate the value of the absolute value expression for many values of *x*, and find the ones that give the expected solution.
- **4.** solving algebraic equations, graphically on a number line, or by trial and error with a spreadsheet
- **5.** *Sample answer:* The algebraic method is favorable because it is the quickest method. The graphical method is also favorable because it helps to visualize absolute value. The numerical method is not favorable because setting up the spreadsheet is time consuming.

1.4 Extra Practice

1. x = -4

2. y = 6, y = -10

3. no solution
$$d = -0, d = 0$$

$$-9 9 -9 9 -10-8-6-4-2 0.2 4.6 8.10$$

5.
$$x = -7, x = 2$$

6.
$$x = -\frac{2}{3}, x = 1$$

7. $p = -1$
8. $q = -5, q = -\frac{4}{3}$
9. $x = -\frac{1}{2}$

1.5 Explorations a. A = bh

- **b.** $30 = b \cdot 5$; Write the equation.
 - 6 = b; Divide each side by 5.